


GEYSER SPAS® FEATURES 1. The Geyser Spas® each come

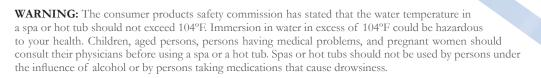
- 1. The Geyser Spas® each come complete with a mood light and removable colored lens.
- 2. Both the step and footwell are treaded for a secure feeling when entering and exiting the spa.
- 3. Each Geyser Spa® offers the comfort of recessed jet patterns.
- 4. Depending on the model, each unit provides strategically placed Zone-in-ZoneTM Therapy featuring selected jetting that is both adjustable and interchangeable.
- **5.** The Top Loading Skimmer boasts twin cartridges and easy toploading access.
- **6.** The Digital Control provides easy to use pre-programmed operations.
- 7. The Paradise Turbo Jet creates a whirlpool massage by simply rotating the outside escutcheon.
- 8. Geyser Spas® offer footwell Hydrotherapy featuring single or double therapy jets for true relaxation.



Each Geyser Series Spa Skirt is made from WeatherAllTM a durable thermoplastic material which has combined the ease of maintenance of plastic with the natural look of wood.

Your Authorized Geyser Spas® Dealer Is:

Geyser Spas® are produced by Saratoga Spa Company® 33 Wade Road, Latham, NY 12110
Visit us online at www.geyserspas.com




All sizes are approximate. Saratoga Spa & Bath® Co., Inc. reserves the right to make changes in product characteristics, standard equipment supplied or available at any time without notice.

International 50 Hz models may vary in specifications and features. Models with international specifications are only available through international distributors. All spas must be wired in compliance with the Owner's Manual.

Geyser Spas® and Design Logo is a Registered Trademark of Saratoga Spa & Bath® Company, Inc.





Geyser Spas®

Traditional Design

Contemporary Features



© 2010 Saratoga Spa Co.



DIMENSIONS

Width:	47 in.	1.20 r
Length:	71 in.	1.80 r
Height:	29 in.	0.73 r
Average Fill:	120 gals.	454
Dry Weight:	300 lbs.	136 k
Average Full Weight:	1,260 lbs.	571 k
Seating Capacity:	1 - 2	1 -

HYDROTHERAPY

Versa-Flo™ Jets:

SYSTEM CONTROL CENTER

Power Pak:	110V/20A	4 23	0V/16
	220V/50A	4	
Heater:	1 or 4kw	/	3kw
Topload Microban®	Filtration:	Star	ndard
Digital Control:		Star	ndard
Moodlight:		Star	ndard
(1) 2-Speed Pump:		Star	ndard

Peerless Springs

Performance Tune Rating

Crystal Springs



Width:	78.5 in.	2 n
Height:	31.5 in.	0.80 n
Average Fill:	240 gals.	908
Dry Weight:	310 lbs.	141 k
Average Full Weight:	2,278 lbs.	1,033 kg
Seating Capacity:	2 - 3	2 -

HYDROTHERAPY

DIMENSIONS

Versa-Flo™ Jets: Versa-Flo™ Air Control Valves:

SYSTEM CONTROL CENTER

Power Pak:	110V/20A	230V/16
	220V/50A	
Heater:	1 or 4kw	3kw
Topload Microban® Filt	tration:	Standard
Digital Control:		Standard
Moodlight:		Standard
(1) 2-Speed Pump:		Standard
Performance Tune Ratir	ng	
GPM Flow	_	140

Paradise Springs

Island Springs



DIMENSIONS

A # # 151	001	
Width:	92 in.	2.33 n
Height:	38 in.	0.96 n
Average Fill:	425 gals.	1,608
Dry Weight:	600 lbs.	272 kg
Average Full Weight:	4,000 lbs.	1,814 kg
Seating Capacity:	6 - 8	6 -

HYDROTHERAPY

Versa-Flo™ Jets: Versa-Flo™ Air Control Valves:

SYSTEM CONTROL CENTER

Power Pak:	220V/50A	230\//16
Heater:	4kw	3kw
Topload Microban® F	Filtration:	Standard
Digital Control:		Standard
Moodlight:		Standard
(1) 2-Speed Pump:		Standard
Performance Tune Ra	tina	
GPM Flow	9	200

Glacier Springs



DIMENSIONS

Width:	59 in.	1.20 m
Length:	82 in.	1.80 m
Height:	29 in.	0.73 m
Average Fill:	150 gals.	567 L
Dry Weight:	300 lbs.	136 kg
Average Full Weight:	1,500 lbs.	680 kg
Seating Capacity:	1 - 2	1 - 2

Versa-Flo™ Jets:	
Versa-Flo™ Air Control Valves:	

SYSTEM CONTROL CENTER

0V/20A 230V/16
20V/50A
or 4kw 3kw
n: Standard
Standard
Standard
Standard

Width:	59 in.	1.20 m
Length:	82 in.	1.80 m
Height:	29 in.	0.73 m
Average Fill:	150 gals.	567 L
Dry Weight:	300 lbs.	136 kg
Average Full Weight:	1,500 lbs.	680 kg
Seating Capacity:	1 - 2	1 - 2

HYDROTHERAPY

Versa-Flo™	Jets:	
Versa-Flo™	Air Control Valves:	

Power Pak:	110V/20A 220V/50A	230V/16
leater:	1 or 4kw	3kw
opload Microban®	Filtration:	Standard
igital Control:		Standard
Noodlight:		Standard
1) 2-Speed Pump:		Standard
erformance Tune R	ating	
SPM Flow	a 19	140

DIMENSIONS

/idth:	78.5 in.	2 m
eight:	36.5 in.	0.93 m
verage Fill:	255 gals.	965 L
ry Weight:	350 lbs.	158 kg
verage Full Weight:	2,438 lbs.	1,105 kg
eating Capacity:	4 - 6	4 - 6

HYDROTHERAPY

/ersa-Flo™ Jets:	25
/ersa-Flo™ Air Control Valves:	2

SVSTEM CONTROL CENTER

SYSTEM CONTROL CENTER			
Power Pak:	220V/50A	230V/16	
Heater:	4kw	3kw	
Topload Microban® Filtration:		Standard	
Digital Control:		Standard	
Moodlight:		Standard	
(1) 2-Speed Pump:		Standard	
Performance Tune Ratin	g		
GPM Flow		200	



STANDARD FEATURES & OPTIONS



Blast™ LED Lighting & LED Waterfall



Blast™ LED Light



Stainless Steel Jet Accents



Ozone Generator